

Grade: IV

Dear Students,

As you embark on your summer holidays, I hope you're filled with excitement for the adventures that lie ahead. This break is not just a time to relax but also an opportunity to explore, learn, and grow in countless ways. Take this time to reconnect with your family and relatives. Share stories, laughter, and love with those who matter most. Spend quality time with your elders, learning from their wisdom and experiences.

Immerse yourself in the beauty of the world around you. Read books that transport you to far-off lands and ignite your imagination. Spend time in nature, observing its wonders and finding peace in its tranquility but don't forget to inject some fun and creativity into your days. Try new activities, experiment with new recipes in the kitchen, and unleash your artistic side in whatever way brings you joy.

Travel to new places, whether they're nearby towns or distant cities. Explore new cultures, try new foods, and open your mind to new perspectives. Every journey is an opportunity for growth and discovery. And finally, never stop learning. Pick up new skills, whether it's a new language, a musical instrument, or a hobby you've always wanted to try. Challenge yourself to step out of your comfort zone and embrace the thrill of learning something new.

As you enjoy your summer break, remember that each day is a gift—a chance to create memories, learn something new, and embrace the beauty of life.

Wishing you a summer filled with joy, adventure, and endless possibilities.

- Read short bedtime stories daily.
- Do yoga/dance/exercise/running/walking daily to keep yourself fit and active.
- Drink plenty of water to keep yourself hydrated.
- Keep a bird feeder and water for animals in balcony or outside your home.
- Take a balanced and nutritious diet.
- Take at least one meal together with all family members.



## **DARSHAN ACADEMY**

SUMMER ASSIGNMENT CLASS: - IV (2024-25) ENGLISH


#### Q1. Vacation Journal and Itinerary

Prepare a journal and itinerary of a place which you visited during your vacation along with its pictures using A4 sheets. The journal must include the following aspects:

- An itinerary for the trip (i.e. a planned schedule of events for each day of your trip)
- Information about that place, i.e., major tourist spots, monuments, local language, etc.
- Different transports used during the visit
- Local dishes or cuisines
- Any special experience or memorable moment of that trip The journal can be represented by adding a few descriptions, catchy titles, iconic drawings, etc.

## **Q2. Picture Description**

Observe the picture and describe it in 100-150 words on an A4 size sheet.



### Q3. Find the hidden words (Use A4 size sheet)

LEGS LEOTARD STEP SWEAT CLASS LIFT STRETCH TONING



## Q4. Riddles

- I have many keys but no locks. Who am I?
- I have 4 legs but cannot walk. Who am I?
- I have one eye but cannot see. who am I?

#### **Q5.Vocabulary Book**

Reading is fun and informative! Read a book of your choice during the summer vacation. Also read a newspaper daily for 10 minutes and find 3 words that you haven't read before. Form your own 'Vocabulary Book' with the new words learnt. Make your own dictionary and frame sentences. Use a scrape book for vocabulary book.

# BE COOL DO COOL SE ONE

# **DARSHAN ACADEMY**

SUMMER ASSIGNMENT CLASS- IV (2024-25) EVS

#### **ASSIGNMENT**

Q1.

Visit to a Zoo

Visit a zoo or a biodiversity park in your city. Observe any ten animals carefully and record your observation in the table given below. Also paste the pictures /photographs of these animals on coloured A4 sheets.

NAME	HABITAT	HERBIVORE/	LAYS	HAVE	HAVE	ANY
OF THE		CARNIVORE	EGGS/GIVE	VISIBLE	HAIR/FEATHERS	SPECIFIC
ANIMAL		OR	BIRTH TO	EARS/EARS	OR SCALES ON	PATTERNS
		OMNIVORE	YOUNG	ARE NOT	BODY	ON THEIR
			ONES	VISIBLE		BODY

Q2. Survey

Interview any 5 children living in your neighbourhood to find out:

- How do they go to school?
- How much time does it take in reaching school?
- How much do they pay for it in a month?
- Which fuel is used in that transport?
- Do they face any problem in reaching to school?
- What safety measure do they follow to reach safely to school?

After survey, conclude which is the most common vehicle used by the students of your area in reaching to school and why? ( Use coloured A4 sheets)

Q3.

**Scavenger Hunt** 

Find out and list any five ways in which flowers are used in your house. Ask your parents or grandparents about the dishes that are prepared with flowers. Also find out about any folk song based on the flowers sung in your family during wedding/festival or any particular occasion. Learn and write the song on coloured A4 sheets.

**Q4.** 

**Nature Walk** 

Go for a nature walk with your parents. Observe natural vegetation around. Find out common trees in your area. Collect and record the following information about any five plants on coloured A4 sheets.

- a. Does the flower grow on the tree?
- b. In which month does its leaves fall out?
- c. Do fruits grow on the tree?
- d. When do the flowers of that tree bloom?
- e. What are the physical characteristics of the plant such as its height, stem, texture, leaf shape, and color?
- f. How does the tree contribute to its surrounding ecosystem, such as providing shade, oxygen, medicine or habitat for other organisms?

Q5.

**Nutty Insects** 

Collect some shells of walnut/pistachio/peanuts. Make some insects using shells, color them and paste in your scrap book. Find out about any one insect in detail.



**Q6.** 

**Plantation Drive** 

On the occasion of World Environment Day, plant at least five saplings of trees with your famil at your home or in neighborhood. Daily take care of them. Click pictures, make a collage in you scrapbook.								
•								

# **DARSHAN ACADEMY**


SUMMER ASSIGNMENT CLASS:IV (2024-25)

हिंदी

प्रश्न 1) रंग - बिरंगे कागज से एक सुन्दर व आकर्षक झालर बनाइए और उस पर गिनती (एक से दस तक) अंक व शब्द दोनों में लिखिए ।



प्रश्न 2) अकबर बीरबल /तेनालीरामन के किस्से कहानियाँ पढ़िए तथा किसी एक कहानी की स्क्रिप्ट लिखिए। ((A 4 शीट) पर करें )





प्रश्न ३) किन्ही पाँच औषधीय पेड़ -पौधे से प्राप्त पत्तियों को सुखा कर एक एल्बम तैयार कीजिए। उनकी दो-दो उपयोगिता भी लिखिए (नीम, तुलसी, कड़ी-पत्ता, जामुन आदि







## **DARSHAN ACADEMY**

SUMMER ASSIGNMENT CLASS:IV (2024-25)



#### General Instruction: Do Q No 2,3,5 and 6 on coloured A4 sheet.

- Q1. a) Learn and prepare a mini booklet highlighting Numeracy Vocabulary related to fundamental operations mentioned in the picture.
- b) Create two word problems of each operation using the suggested vocabulary.

Example- Meenakshi bought 99 apples and 124 oranges. Find the sum / total number of fruits bought? Example of Numeracy Vocabulary Booklet



# Q2. Try the given COOL MATHS TRICK

Step 1: Think of a number.

Step 2: Multiply it by 3.

Step 3: Now add 45 to the answer.

Step 4: Multiply the answer by 2.

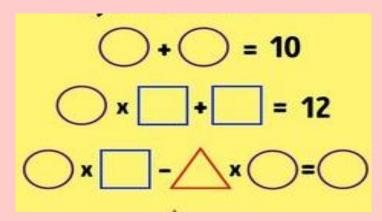
Step 5: Divide this answer by 6.

Step 6: Subtract your original number from this answer.

Step 7: That makes it 15.

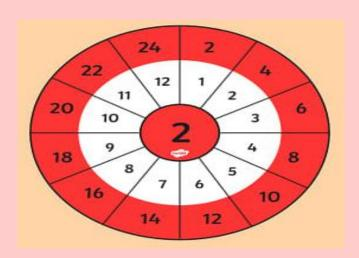
Surprising, right?

## Q3. Solve the given riddle.

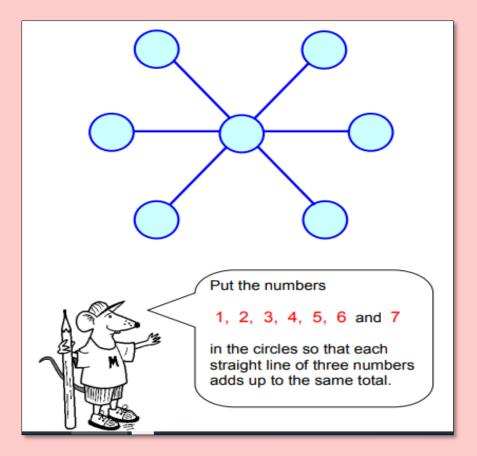


Q4.Learn tables of 2,3,4,5 and prepare "Multiplication Wheels" for each table.

Example-



## Q5.Solve the given puzzle-



Q6.Practice any two questions daily based on the following concepts.

- a) Addition of three digit numbers
- b) Subtraction of three digit numbers

Q7.Revise syllabus done till date.