
## DARSHAN ACADEMY SUMMER HOLIDAY HOMEWORK 2021-2022 CLASS-II Summer, Summer Summer, Summer, Is almost here, Time for fun, And swimming gear. Trips to the beach, Are always such fun, Along with baseball, And games where we run. Summer, Summer, Is almost here. I can hardly wait, Let's give a big CHEER!!

Holidays are time when you can connect with your child in many ways. As parents are the first and most important teacher for a child, you can encourage your child to participate in many educational activities at home and promote your child's quest to learn. Working together will not only help your child to build, learn, and develop skills but also strengthen your bond with your child.

Note:

1. Learn all the work done in all subjects from books and notebooks.

2. Do each subject homework on A4 sheets, staple them subject wise, and bring in a decorative folder.





Q1 Write at least two difficult words and learn their meaning beginning with each letter from dictionary.

A	•
В	. <u> </u>
C	
D	
E	
F	
G	
Н	
l	
J	
К	
L	
M	
N	
0	
Р	
Q	
R	·
S	
Т	

## Q2 Make a sentence.



Make 5 sentences using 1 adjective, 1 noun, and 1 verb from the above lists in each of the sentences.

1.	
2.	
3.	
4.	
5.	

Q3 Books are your best friend, so select and read some books of your level and list out the books you have in your notebook.

Q4 Make flash cards of any ten opposite words with pictures.

हिन्दी
1. अपने मनपसंद खिलौने पर पाँच वाक्य लिखिए।
2. बस के अतिरिक्त यात्रा के अन्य साधनों के नाम लिखिए।
3. बारहखड़ी द्वारावर्णमाला का अभ्यास करते हुए प्रत्येक व्यंजन पर रंग से मात्राएँ
लगाइए।
4. शब्द—लड़ी बनाइये।
किताब→बंदर→
बाछ→ घर→

5. पुस्तक व पुस्तिका में करवाया गया कार्य याद कीजिए।



Q 1 Paste your photograph below and write any two activities which you can do at this age :


When I was baby	My latest photograph					
1)	1)					
2)	2)					

## 2 Fill up the following table :-

	SUMMER	WINTER	RAINY
Clothes you wear			
Things you eat			
Fruits that grow			
Vegetables that grow			

Q 3 Draw picture of living and non-living things, whose name start with the following letters.

Living



Non-Living								

Q 4 Make a collage of various things we get from plants and animals to eat on an A4 sheet.

Q 5 Make a mind map on different ways by which we can protect ourselves form COVID-19.




Q.1 Write the name and draw & colour the picture of any five-five objects which are 'Roll' and which are 'slide'.

Q.2 Answer the following questions:

Writ	ite in increasing order.											
(1)	48,	75,	32,	68,	48,	58						
(2)	72,	84,	43,	100,	32,	99						
Write in decreasing order.												
(1)	92,	48,	85,	62,	39,	100						
	·								_			
(2)	14,	98,	76,	85,	45,	68						
	·		4 <u></u>			<u>e e e</u>			_			
Counting backwards write 69 – 58.												
(1)	6	9	<u> </u>									
(2)												_
Put > or < sign in the blank space.												
(1)	60 +	7	48	3			90 -	-4_	-	85		
(2)	33 +	1	27	7			70 -	-7_		66		
(3)	46 +	2	53	3			50 -	- 5 _		50		

Q.3 Write and learn tables from 2 to 6.

Q.4 Make a collage of long and round objects.



Q.5 Colour the heaviest objects and circle the lightest objects.